

Middle East Africa Duty Free Association Conference

Presenter: Abderahmane BERTHE Secretary General - AFRAA

Better Skies for Africa





01

WHERE DO WE COME FROM? 2020

02

STATE OF THE INDUSTRY 2021

03

FUTURE OUTLOOK 2022 AND BEYOND

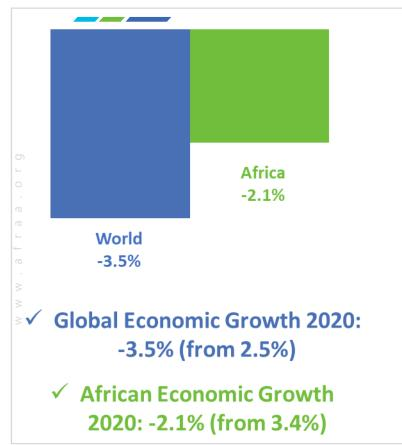
4 FR 04

ABOUT AFRAA

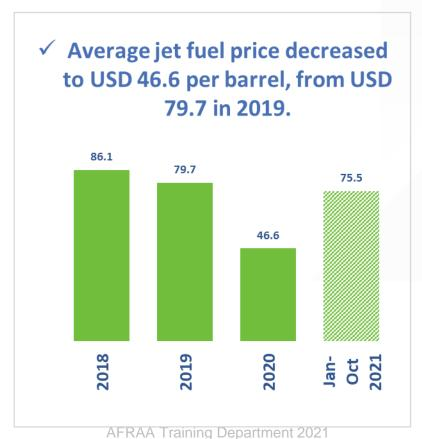


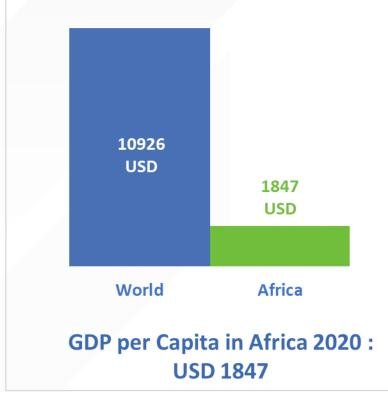


ECONOMY



Source: IMF / AFDB






Source: IMF / AFDB

Source : IATA



TOURISM



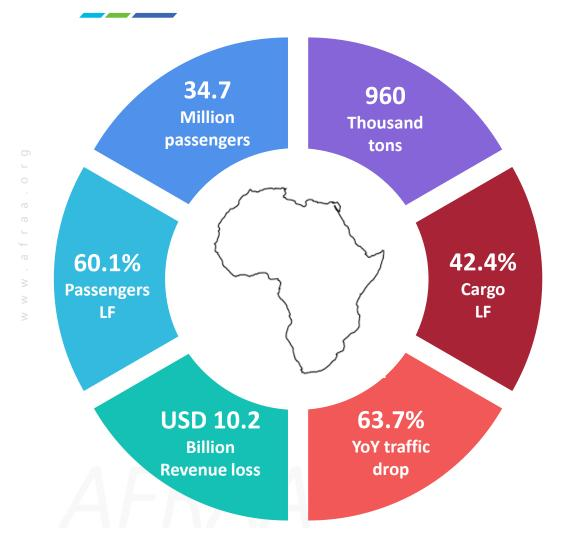
- ✓ AFRICA: 18.1 Million tourists in 2020 (74.2% drop compared to 2019) generating USD 14.02 billion of receipts.
- **✓ 4.5% Of the global number of tourists**

Source: UNWTO

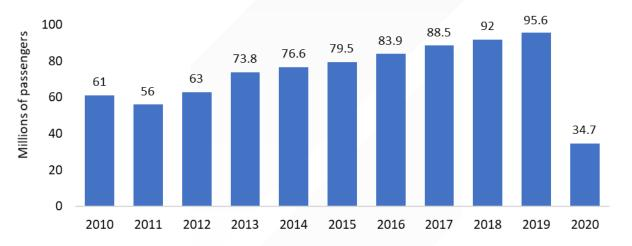
AFRAA



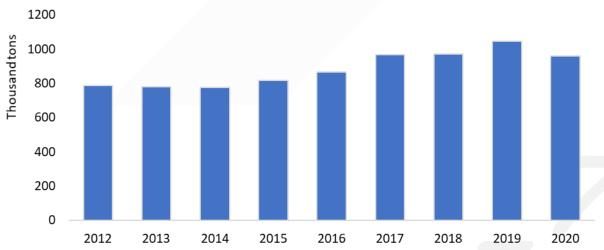
AFRICAN AIRLINES PERFORMANCE



Passengers carried by African airlines 2010 – 2020



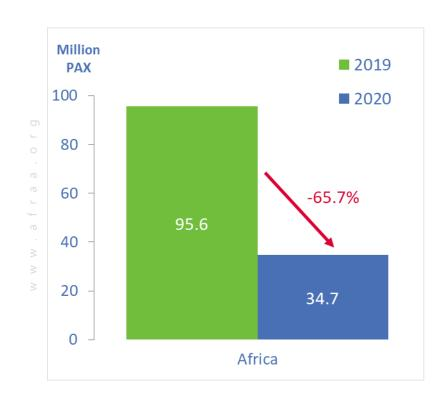
African Airlines Year-on-Year Freight Carried 2012 – 2020

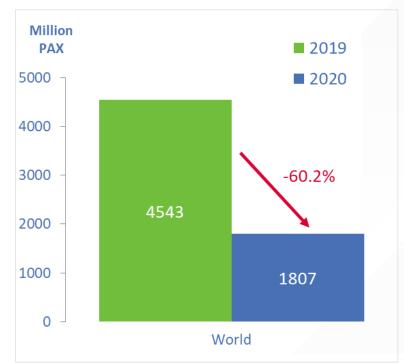


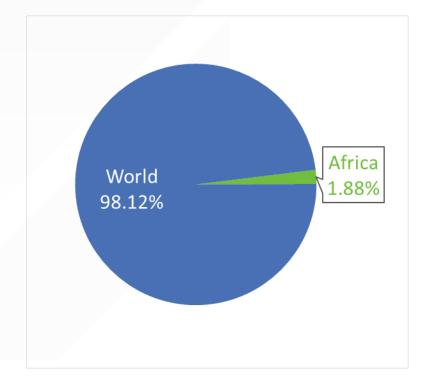
AFRAA Training Department 2021



AFRICAN AIRLINES PASSENGERS PERFORMANCES





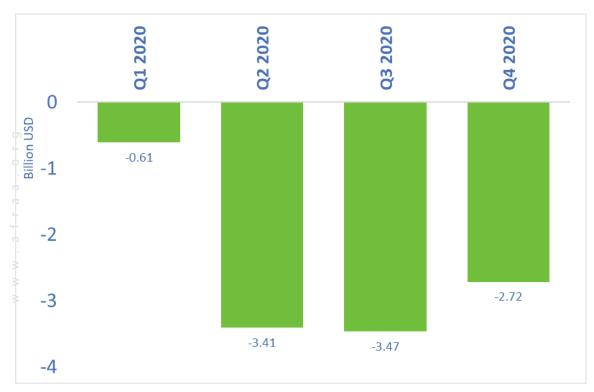


Source: IATA



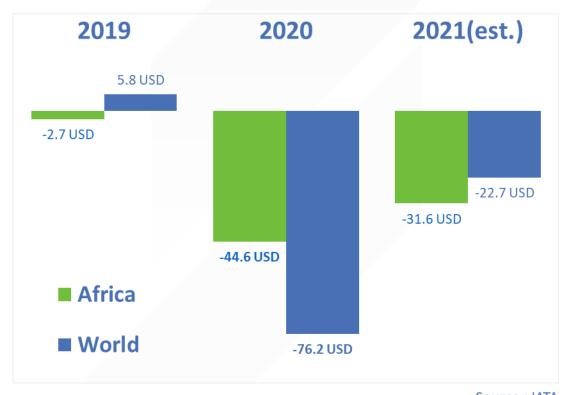


AFRICAN AIRLINES FINANCIAL PERFORMANCES





Estimated Revenue loss for 2020 : **USD 10.21 billion** representing **58.8%** of 2019 revenues



- Source : IATA
- ✓ GLOBAL loss per passenger 2020: USD 76.2
- ✓ AFRICA loss per passenger 2020 : USD 44.6



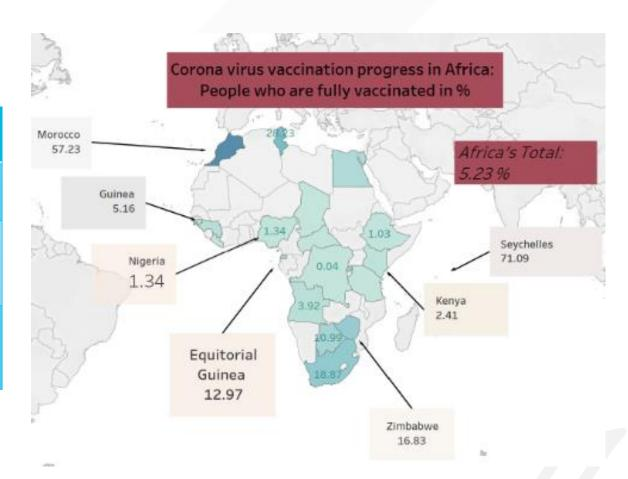




THE COVID19 VACCINATION (OCT 2021)

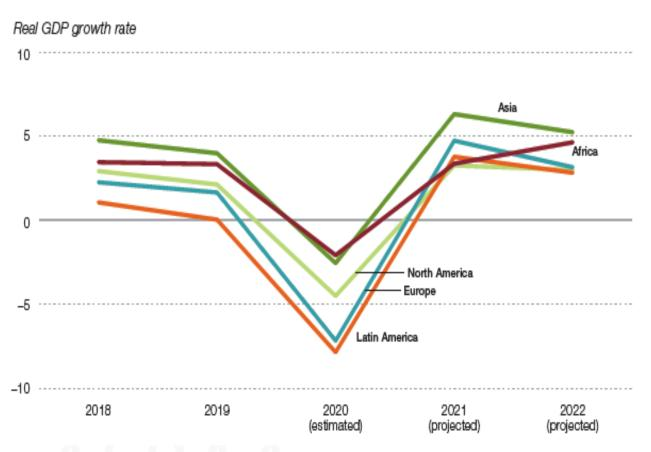
#	WORLD	AFRICA
Total of supply Administered	6.78 Billion	176.6 Million
Vaccine Administered (1 Dose/ % of Population)	48.19%	7.95%
Vaccination Completed (% of Population)	36.63%	5.23%

Source: ourworldindata.com / CDC AFRICA





COVID19 IMPACT ON AFRICAN ECONOMY



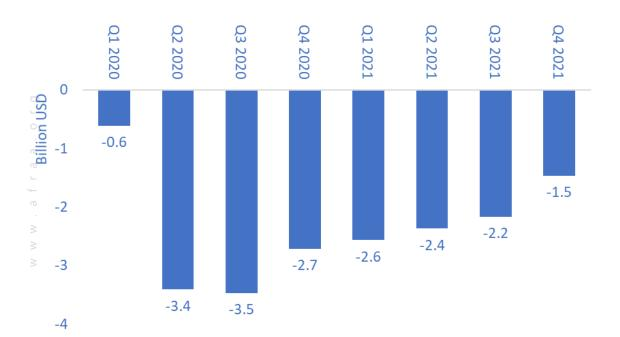
- ✓ GDP of Africa contracted by 2.1% in 2020, the first recession in the continent over the last 50 years.
- ✓ The continental economy is expected to resume and grow by 3.4% in 2021, supported by a resumption of tourism, a rebound in commodity prices and the gradual lifting of restrictions related to the pandemic.

Source : AfDB



COVID19 IMPACT ON AFRICAN AIRLINES

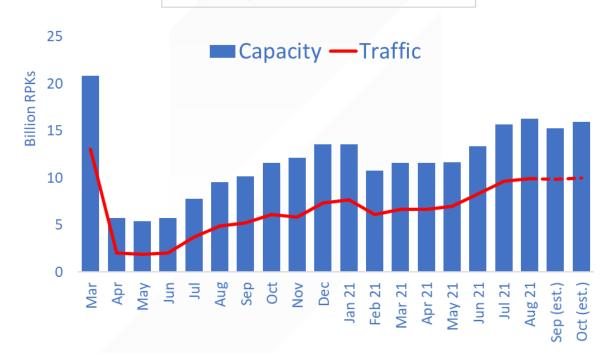
Passengers Revenue losses compared to 2019



✓ Estimated Revenue loss for 2021 : USD 8.5 billion, representing 49% of 2019 revenues. (27 Oct. assessment)

Source : AFRAA

Capacity and traffic evolution

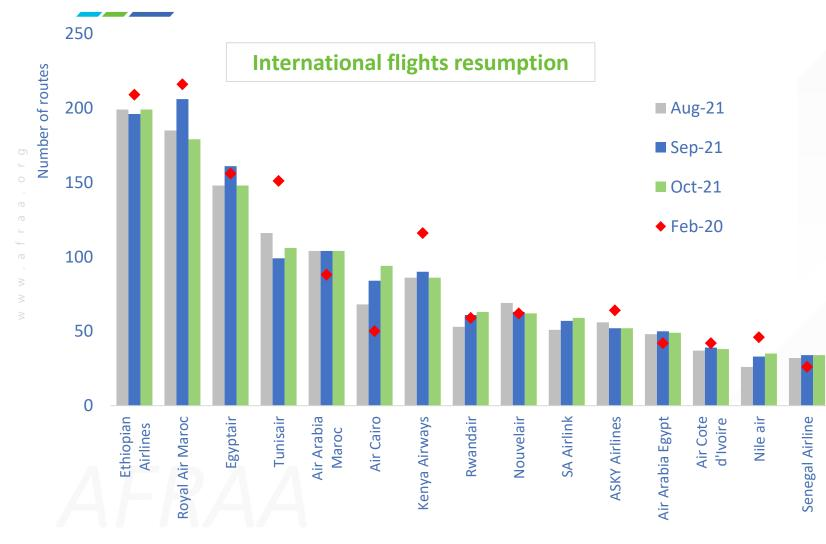


From January to October 2021:

- ✓ The capacity (ASKs) reached 51.2% of same period 2019,
- ✓ while the traffic (RPKs) reached 40.78%.
- ✓ The average load factor was 60.73%.



COVID19 IMPACT ON AFRICAN AIRLINES



✓ Compared to February 2020, African airlines reopened **81.3%** of their international routes in October 2021.

© 2021 AFRAA. "Better Skies for Africa"

Source: AFRAA

AFRAA Training Department 2021






Future outlook 2022 and Beyond



Future outlook 2021 and Beyond



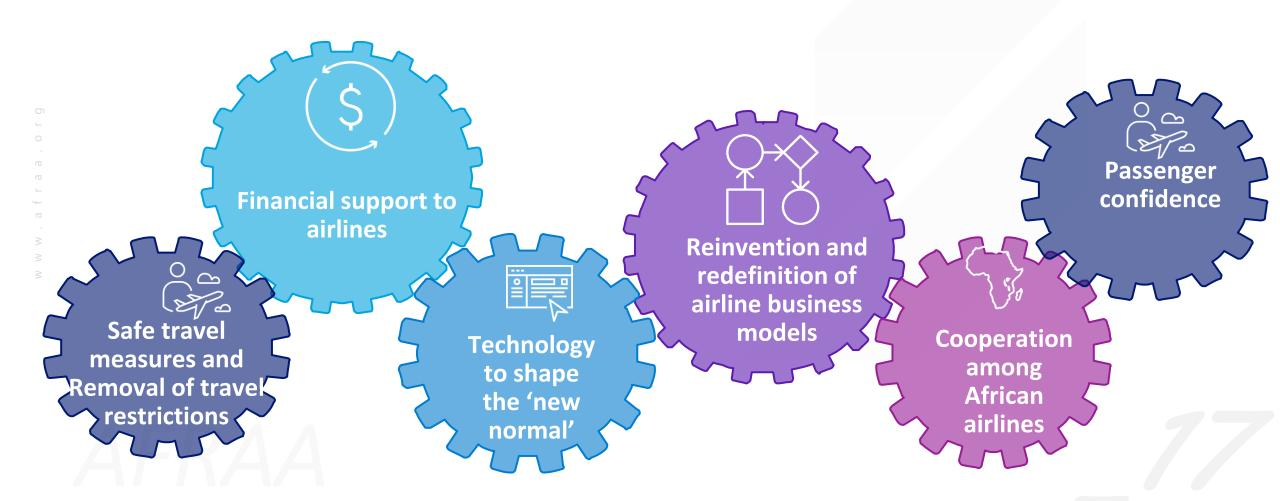


AFRAA



Future outlook 2021 and Beyond

Looking at Recovery: Ingredients for success





Future outlook 2021 and Beyond

WHAT WE NEED TO DO

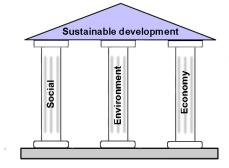
1. Safe reopeningborders



2. Financial relief

\$ S

3. Airlines sustainability









ABOUT AFRAA

- The African Airlines Association, also known by its acronym AFRAA, is a trade association of airlines which hail from the nations of the African Union.
- Founded in Accra, Ghana, in 1968, and today headquartered in Nairobi, Kenya, the primary purposes of AFRAA are to foster commercial and technical cooperation among African airlines. Our mission is to promote and serve African airlines and to Champion Africa's aviation industry.
- > AFRAA membership is spread across the entire continent and includes all the major intercontinental African operators.
- ➤ The Association members represent over 85% of total international traffic carried by all African airlines





CONCLUSION



AFRAA Training Department 2021

